
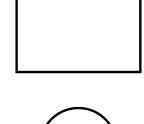


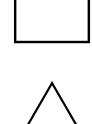


Circle: a figure bounded by one curved line, and such that all straight lines drawn from a certain point within it to the bounding line, are equal.





Directions: Color the circles red in the shapes shown below.














Practice writing the word circle and then draw a circle below (a shape that has one continuous curved line) and then decorate it using your crayons.



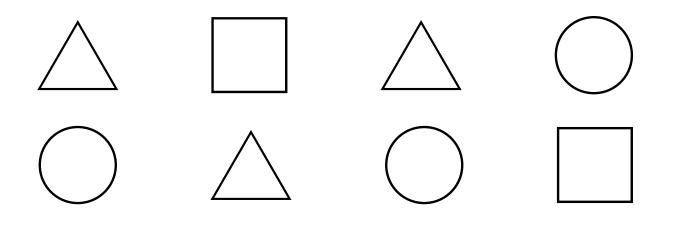




Square: a shape with four equal straight sides and four right angles



Directions: Color the squares blue in the shapes shown below.




Practice writing the word square and then draw a square below (a shape that has four equal straight sides and four right angles) and then decorate it using your crayons.

•

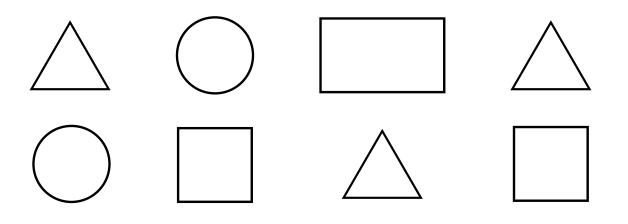
Name




Triangle: a shape with three straight sides and three angles.



Directions: Color the triangles green in the shapes shown below.




Practice writing the word triangle and then draw a triangle below (a shape with three straight sides and three angles) and then decorate it using your crayons.



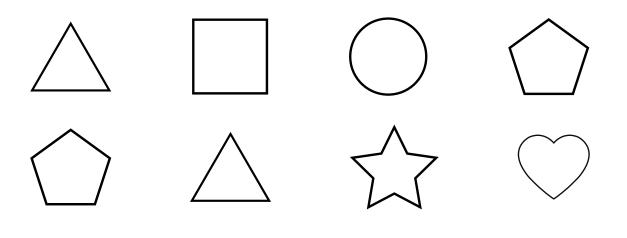
Name

PENTAGON


Pentagon: a shape with five straight sides and five angles

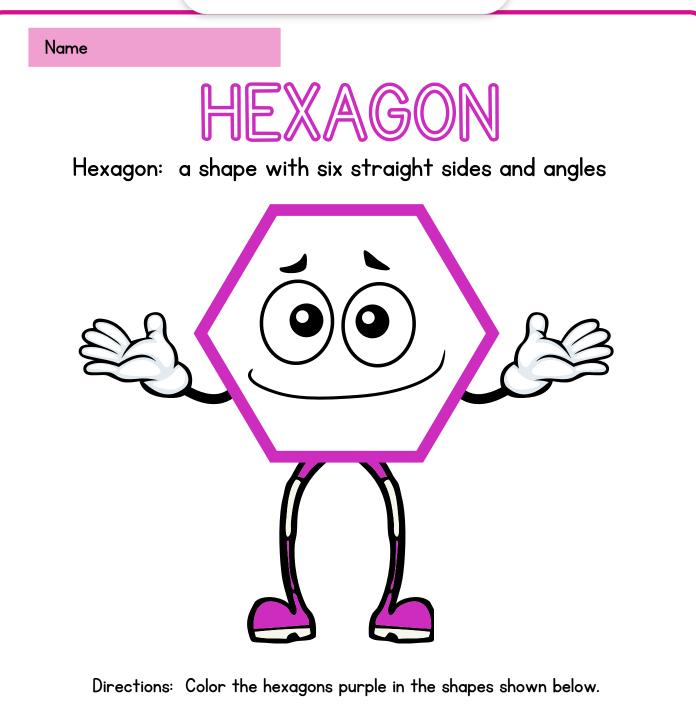



Directions: Color the pentagons purple in the shapes shown below.




Practice writing the word pentagon and then draw a pentagon below (a shape with five straight sides and five angles) and then decorate it using your crayons.








Practice writing the word hexagon and then draw a hexagon below (a shape with six straight sides and angles) and then decorate it using your crayons.



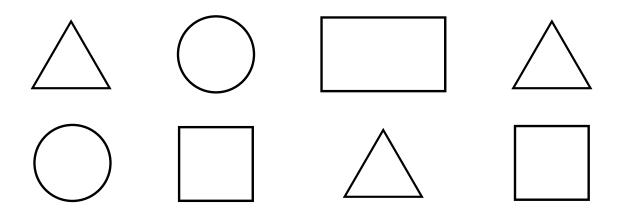
Name

RECTANGLE

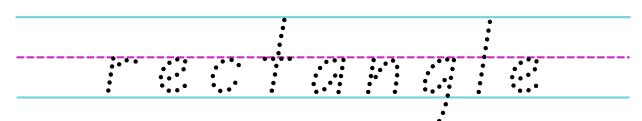
Rectangle: a shape with four straight sides and four right angles, with unequal adjacent sides



Directions: Color the rectangles orange in the shapes shown below.



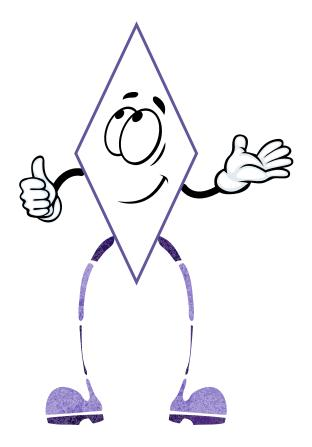
Practice writing the word rectangle and then draw a rectangle below (a shape with four straight sides and four right angles, with unequal adjacent sides) and then decorate it using your crayons.



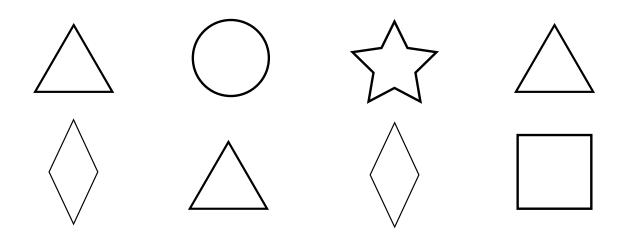
Name



Diamond: a shape with four straight sides of equal length forming two opposite acute angles and two opposite obtuse angles



Directions: Color the diamonds purple in the shapes shown below.



Practice writing the word diamond and then draw a diamond below (a shape with four straight sides of equal length forming two opposite acute angles and two opposite obtuse angles) and then decorate it using your crayons.

